

## User friendly reporting software for automation

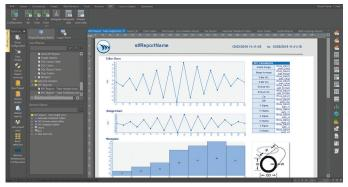
Award-winning software solution for compliance and performance, reports and dashboards. AVEVA Reports has become the industry standard. If you're still using Microsoft Excel, SAP Crystal Reports or Microsoft SQL Server Reporting Services (SSRS) for your automation related reports and KPI dashboards, then it's time to explore AVEVA Reports.

#### **New features**

- Centralized advanced visualization manager and time definition manager
- Custom objects builder Gantt chart, circular chart and other object examples
- Cost calculator for utilities billing and energy accounting
- New report settings panel
- XML report output format
- MQTT real-time driver
- On-line electronic signature
- OPC DA reporting data server
- System driver for diagnostic analytics
- Tested with Windows Embedded 7 (SP-1), 8, 10, 10 (IOT)
- API toolkit for connector plug-in development
- Server 2019 support

# Centralized advanced visualization and time definitions

Create and manage visualization conditions and time schedules in one place and reference them throughout



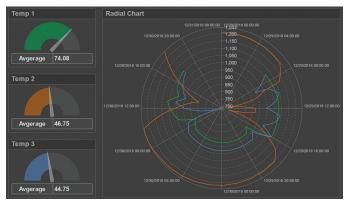


Gannt Chart display object showing sequence of batches

your report objects or project. Being able to make changes in one place and referencing conditions makes system-wide updates a quick, straightforward process while significantly reducing development time and errors.

### **Custom display objects**

A new object builder lets users expand the graphics set with their own display objects. New objects are easily applied by anyone, through standardized configuration menus.

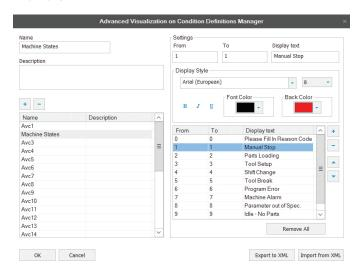


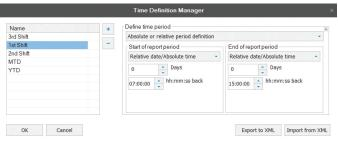


Custom displays objects

### **MQTT** driver

In the Internet of Things era, the most common protocols for data access are OPC UA and MQTT with JSON Messaging. AVEVA Reports supports both protocols to access IoT, IIoT, and Industry 4.0 device data with a new configurable MQTT driver as well as a OPC UA driver.





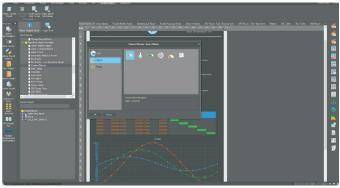
Centralized Advanced Visualization and Time Definitions

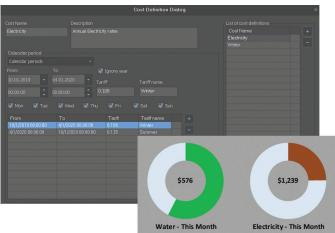
## XML report output format

XML (Extensible Markup Language) is an ideal solution for data transfer, providing both a human and machine readable format. AVEVA Reports can now automatically generate reports in XML format for integration with other systems, typically automation and regulatory related.

### **Cost calculator**

Automated cost calculations require use of schedules and variables to determine the proper costs to use at any moment in time. AVEVA Reports supports a very powerful cost calculation engine, enabling it to be an ideal solution for any billing or cost allocation application.





Rate and tariff calculations associated with meter readings



